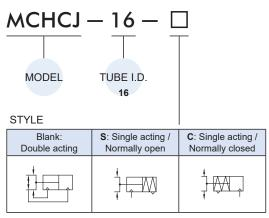
PARALLEL GRIPPER (2-Finger)

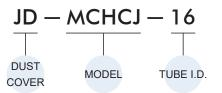




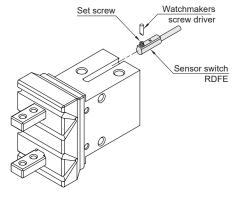
Order example



Order example of dust cover



Installation of sensor switch



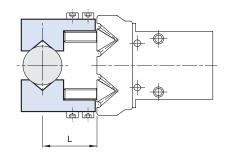
Features

- Integral linear guide used for high rigidity and high precision.
- The material of finger is martensitic stainless steel.
- The dust cover is made of food-grade silicone rubber.
- Body thickness tolerance ±0.05mm.
- Bottom pin holes for accurate re-locating.
- Grooves on the body for sensor switch to be inserted into.
- Magnetic as standard.

Specification

Model	MCHCJ		
Acting type	Double acting	Single acting	
Tube I.D. (mm)	16		
Opening / Closing stroke (mm)	6		
Port size	M5×0.8		
Medium	Air		
Operating pressure range (MPa)	0.1~0.7	0.25~0.7	
Ambient temperature	-10~+60°C (No freezing)		
Repeatability	± 0.01 mm		
Max. operating frequency (c.p.m)	180		
Lubricator	Not required		
Sensor switch	RDFE(V) (Refer to page 5-11)		
Weight (g)	135		

Gripping force



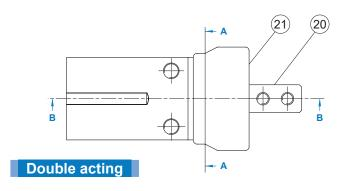
Tube I.D. (mm)		16	
Double acting	External	30 (3.1)	
	Internal	40 (4.1)	
Single acting / Normally open	External	24 (2.5)	
Single acting / Normally closed	Internal	31 (3.2)	

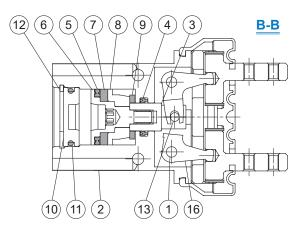
* Operation pressure 0.5 MPa, gripping length 20mm, the effective gripping force for each finger is *** N(kgf).





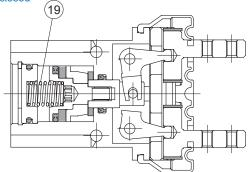
PARALLEL GRIPPER (2-Finger)



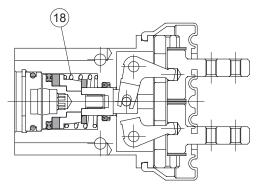


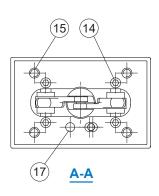
Single acting

Normally closed



Normally opened





Material

No.	Part name	Material	Q'y	Repair kits (inclusion)
1	Grip rivet	Carbon steel	2	
2	Body	Aluminum alloy	1	
3	Piston rod	Stainless steel	1	
4	Rod packing	NBR	1	•
5	Piston packing	NBR	1	•
6	Piston	Stainless steel	1	
7	Magnet ring	Magnet material	1	
8	Spring holder	Stainless steel	1	
9	Cushion pad	PU	1	•
10	End cover	Aluminum alloy	1	
11	O-ring	NBR	1	•
12	Snap ring	Stainless steel	1	
13	Pin	Bearing steel	1	
14	Screw	Stainless steel	4	
15	Bolt	Stainless steel	4	
16	Lever	Stainless steel	2	
17	Locating pin	Bearing steel	2	
18	Spring	Stainless steel	1	
19	Spring	Stainless steel	1	
20	Gripping set	Stainless steel (*)	1	
21	Dust cover	Silicone rubber	1	

* Bearing steel balls as standard.

Order example of repair kits

* Use the same repair kits with MCHC.

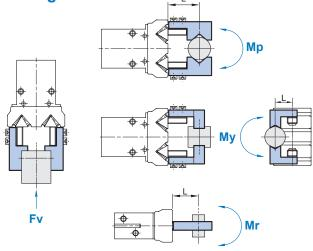
Tube I.D.	Repair kits
ø16	PS-MCHC-16-S





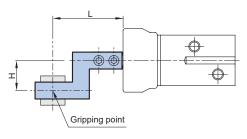
PARALLEL GRIPPER (2-Finger)

Confirmation of external force on fingers



Confirmation of gripping point

- The air gripper should be operated so that the workpiece gripping point "L" and the amount of overhang "H" stay within the range shown for each operating pressure given in the graphs to the right.
- If the workpiece gripping point goes beyond the range limits, this will have an adverse effect on the life the air gripper.





L: distance to the point at which the load is applied (mm)

	Allowable	Maximum allowable moment		
	vertical load Fv (N)	Pitch moment Mp (N-m)	Yaw moment My (N-m)	Roll moment Mr (N-m)
16	98	0.68	0.68	1.36

* Values for load and moment in the table indicate static values.

Allowable load calculation

Allowable
$$F(N) = \frac{M(maximum allowable moment)(N \cdot m)}{L(m)}$$

Example

When a static load of f=20N is operating, which applies pitch moment to point L=25mm from the MCHCJ-16 guide.

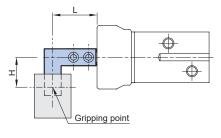
Allowable load
$$F(N) = \frac{0.68 (N \cdot m)}{25 \times 10^{-3} (m)}$$

= 27.2 (N)

Load f=20 (N) < 27.2 (N), so can be used.

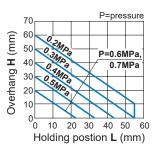
Model selection suggestions

- 1. For normal gripping and carrying usage, the recommended safe factor (a) is 4.
- 2. The value of gripping force of single finger can be found at the gripping force table.
- 3. The safe factor (a) have to be higher if the gripper is using with a great accelerated velocity or impaction condition.

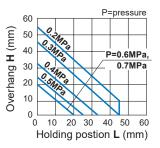




External gripping



Internal gripping



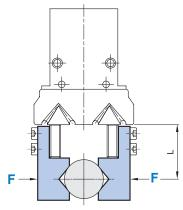




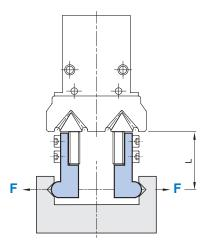
Effective gripping force

Indication of effective force.

The effective gripping force shown in the graphs to the below is expressed as F, which is the thrust of one finger, when both fingers and attachments are in full contact with the workpiece as shown in the figure below.

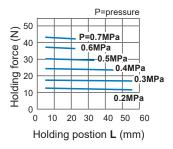


External grip (Double acting, Single acting / Normally open)

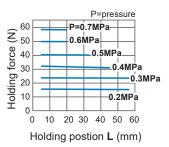


Internal grip (Double acting, Single acting / Normally closed)

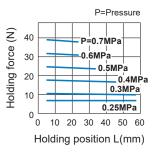
External gripping force



Internal gripping force



External gripping force Single acting / N.O.



Internal gripping force Single acting / N.C.

