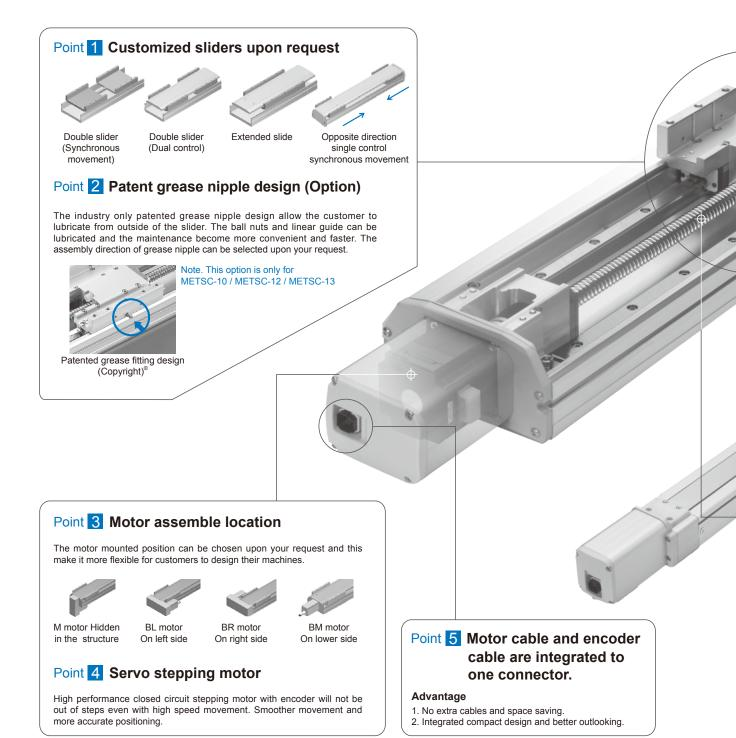
METSC Inner structure




SLIDER ELECTRIC CYLINDER - BALL SCREW DRIVE (WITH MOTOR)



METSC Inner structure



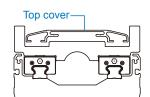
SLIDER ELECTRIC CYLINDER - BALL SCREW DRIVE (WITH MOTOR)



Point 6 High rigidity profile and cover

High rigidity profile and cover

One piece extruded aluminum structure. By elemental analysis, the structure design is the best in stiffness and weight ratio.



Torsion resistance top cover

Special torsion-resistant top cover design to prevent deformation during long stroke.

Point 7 Sensor position (Option)

Optional external SENSOR locations.



External SENSOR External SENSOR trigger device



Point 8 Ball screw lead

The ball screw spec and lead can be customized depending on your request of accuracy and speed.

Screw lead	
05	5 mm
10	10 mm
20	20 mm